# Daily Price Report

## A Summary of Price Developments - 24 March 2020

Prices of most vegetable varieties declined in Dambulla market compared to yesterday due to excess supply and low trading activities.

In Pettah market, which was not in operation yesterday, the prices of most vegetable varieties increased compared to friday (20.03.2020) due to high trading activities amidst favourable supply from Jaffna area.

				Price (I	KS./Kg)
				Yesterday	Today
Vegetables	• Price of <b>Beans declined</b> in <b>Dambulla</b> market compared to yesterday due to <b>favourable supply</b> from <b>Nuwara Eliya</b> and <b>Welimada</b> areas.	▼	Dambulla :	95.00	88.00
	• Price of <b>Carrot declined</b> in <b>Dambulla</b> market compared to yesterday due to <b>favourable supply</b> from <b>Nuwara Eliya</b> and <b>Welimada areas</b> .	▼	Dambulla :	185.00	135.00
	• Price of <b>Brinjal declined</b> in <b>Dambulla</b> market compared to yesterday due to <b>favourable supply</b> from <b>Anuradhapura area</b> .	▼	Dambulla :	95.00	83.00
Other	• Price of Local Red Onion declined in Dambulla market compared to yesterday due to low trading activities.	▼	Dambulla :	295.00	200.00
	• Price of Green Chillies declined in Dambulla market compared to yesterday due to favourable supply from Anuradhapura area.	▼	Dambulla :	258.00	185.00
	• Price of Lime increased in Dambulla market compared to yesterday due to low supply from Anuradhapura area.		Dambulla :	95.00	165.00

Note: Today's prices in Pettah market, Maradagahamula rice market, Peliyagoda and Negombo fish markets cannot be compared with yesterday's prices as such markets were not in operation yesterday (23.03.2020) due to prevailing situation in the country.



Statistics Department Central Bank of Sri Lanka

**D**: (**D** /1 )

# Wholesale and Retail Prices: Selected Food Commodities -

24 March 2020

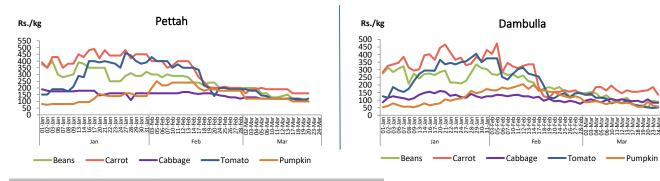
Mar

- Pumpkin

			١	Vegetables				
ltem		Wholesa			160.00180.00185.00135.00100.00120.0083.0083.00120.00120.0048.0051.00			
Friday 20.03.2020		Dami Yesterday	Yesterday Today Friday Today					
	Rs./kg		Rs./kg		Rs./kg		Rs./kg	
Beans	70.00	120.00	75.00	68.00	100.00	160.00	95.00	88.00
Carrot	120.00	150.00	165.00	110.00	160.00	180.00	185.00	135.00
Cabbage	70.00	80.00	63.00	63.00	100.00	120.00	83.00	83.00
Tomato	80.00	80.00	28.00	31.00	120.00	120.00	48.00	51.00
Brinjal	80.00	100.00	75.00	63.00	120.00	150.00	95.00	83.00
Pumpkin	50.00	80.00	43.00	38.00	100.00	120.00	63.00	58.00
Snake gourd	70.00	70.00	28.00	28.00	110.00	120.00	48.00	48.00

Price increased by more than 5% compared to previous workingday's price of the respective market.

Price decreased by more than 5% compared to previous workingday's price of the respective market.

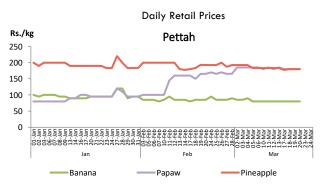


#### Daily Retail Prices

Fruits

Item	Wholesa	le Prices	Retail Prices			
	Pet	tah	Pet	tah		
	Friday 20.03.2020 Today		Friday 20.03.2020	Today		
	Rs.	/kg	Rs./kg			
Banana (Sour)	50.00	50.00	80.00	80.00		
Papaw	150.00	150.00	180.00	165.00		
Pineapple	145.00	150.00	180.00	170.00		
			Rs./E	lach		
Apple (Imp)			48.00	48.00		
Orange (Imp)			48.00	48.00		

Price increased by more than 5% compared to previous workingday's price of the respective market. Price decreased by more than 5% compared to previous workingday's price of the respective market.

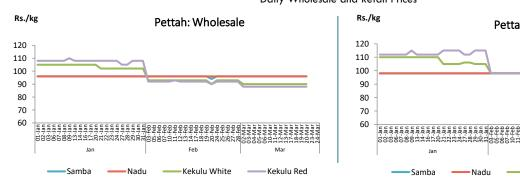


## Wholesale and Retail Prices: Selected Food Commodities -

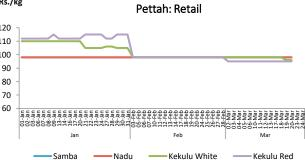
#### 24 March 2020

				Rice				
ltem		vegetable varietio yesterday due to				Retail	Prices	
	Marandag	gahamula	Pet	tah	Dambulla		Pettah	
	Friday 20.03.2020	Today	Friday 20.03.2020	Today	Yesterday	Today	Friday 20.03.2020	Today
	Rs.,	Rs./kg		/kg	Rs./kg		Rs./kg	
Samba	92.00	94.00	96.00	96.00	98.00	n.a.	98.00	98.00
Nadu	89.00	92.00	96.00	96.00	90.00	n.a.	98.00	98.00
Kekulu White	85.00	87.00	90.00	90.00	91.00	n.a.	96.00	96.00
Kekulu Red	86.00	85.00	88.00	88.00	91.00	n.a.	95.00	95.00

Price increased by more than 5% compared to previous workingday's price of the respective market. Price decreased by more than 5% compared to previous workingday's price of the respective market.



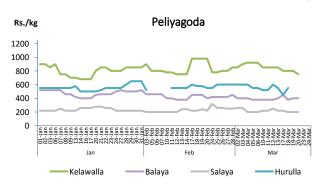
#### Daily Wholesale and Retail Prices

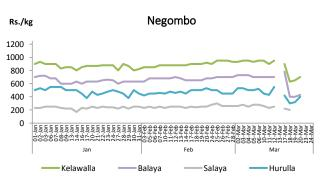


#### Fish

ltem		Wholesa	le Prices		Retail Prices				
	Peliya	igoda	Nego	mbo	Peliya	igoda	Nego	mbo	
	Friday 20.03.2020	Today	Friday 20.03.2020	Today	Friday 20.03.2020	Today	Friday 20.03.2020	Today	
	Rs.	/kg	Rs./kg		Rs./kg		Rs./kg		
Kelawalla	450.00	300.00	450.00	500.00	750.00	600.00	700.00	800.00	
Thalapath	n.a.	n.a.	n.a.	n.a.	n.a.	n.a.	n.a.	n.a.	
Balaya	300.00	n.a.	280.00	250.00	400.00	n.a.	430.00	500.00	
Paraw	480.00	n.a.	500.00	n.a.	780.00	n.a.	750.00	n.a.	
Salaya	160.00	n.a.	130.00	230.00	200.00	n.a.	n.a.	330.00	
Hurulla	n.a.	n.a.	330.00	480.00	n.a.	n.a.	400.00	650.00	

Price increased by more than 5% compared to previous workingday's price of the respective market. Price decreased by more than 5% compared to previous workingday's price of the respective market.





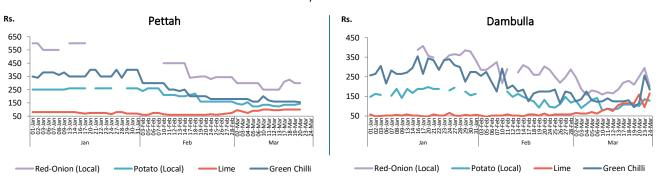
#### **Daily Retail Prices**

# Wholesale and Retail Prices: Selected Food Commodities -

### 24 March 2020

		Wholesal	e Prices	Retail Prices				
Item	Pettal	h	Dambulla		Pettah		Dambulla	
	Friday 20.03.2020	Today	Yesterday	Today	Friday 20.03.2020	Today	Yesterday	Today
-	Rs./kg		Rs./kg		Rs./kg		Rs./kg	
Red-Onion (local)	270.00	270.00	285.00	190.00	300.00	300.00	295.00	200.00
Red-Onion (Imp)	270.00	270.00	n.a.	198.00	300.00	300.00	n.a.	208.00
Big-Onion (local)	n.a.	n.a.	n.a.	n.a.	n.a.	n.a.	n.a.	n.a.
Big-Onion (Imp)	98.00	120.00	98.00	103.00	120.00	160.00	108.00	113.00
Potato (local)	110.00	110.00	106.00	118.00	143.00	135.00	135.00	128.00
Potato (Imp)	90.00	90.00			100.00	100.00		
Dried Chilli (Imp)	400.00	400.00	408.00	388.00	440.00	440.00	418.00	398.00
Coconut (Rs./Nut)	70.00	n.a.	64.00	59.00	n.a.	90.00	69.00	64.00
Coconut oil (Rs./Ltr)	40.00	420.00			450.00	450.00		
Dhal	n.a.	n.a.			65.00	65.00		
Sugar	101.00	101.00			105.00	105.00		
Egg (Rs./Each )	18.00	18.00			19.00	19.00		
Katta	880.00	880.00			950.00	950.00		
Sprat	550.00	550.00			600.00	600.00		
Green Chilli	120.00	120.00	238.00	165.00	155.00	160.00	258.00	185.00
Lime	70.00	70.00	75.00	145.00	100.00	100.00	95.00	165.00

Price increased by more than 5% compared to previous workingday's price of the respective market.
Price decreased by more than 5% compared to previous workingday's price of the respective market.



#### **Daily Retail Prices**

# Other