# Daily Price Report

A Summary of Price<sup>1</sup> Developments - 11 March 2019



# Vegetables

o Price of **Cabbage increased** in both **Pettah** and **Dambulla** markets due to **low supply** from **Puttalam** area.



### **Fruits**

o Price of Papaw decreased due to favourable supply from Embilipitiya, Vavuniya and Anuradhapuraya areas.



### Fish

 Prices of some fish varieties decreased in both Peliyagoda and Negombo markets due to favourable supply from Southern and Northern coastal areas.

<sup>&</sup>lt;sup>1</sup> Price developments are analysed compared to average prices of the previous week.



# Wholesale and Retail Prices of Selected Food Commodities - 2019-03-11

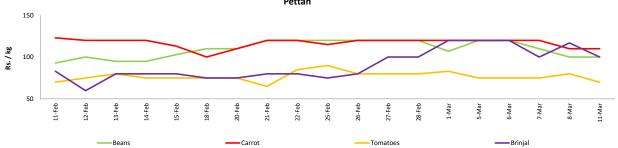
			Wholesale							Retail						
Item Unit			Pettah		Dambulla				Pettah		Dambulla					
	Unit	Previous Week	2019.03.08	Today	Previous Week	2019.03.08	Today	Previous Week	2019.03.08	Today	Previous Week	2019.03.08	Today			
Beans	Rs./Kg	74.00	60.00	65.00	66.00	63.00	65.00	113.00	100.00	100.00	86.00	83.00	85.00			
Carrot	Rs./Kg	75.00	60.00	80.00	87.00	88.00	75.00	118.00	110.00	110.00	107.00	108.00	95.00			
Cabbage	Rs./Kg	33.00	26.00	50.00	23.00	18.00	31.00	64.00	60.00	75.00	43.00	38.00	51.00			
Tomatoes	Rs./Kg	35.00	40.00	35.00	32.00	34.00	35.00	76.00	80.00	70.00	52.00	54.00	55.00			
Brinjal	Rs./Kg	83.00	93.00	70.00	98.00	115.00	85.00	114.00	117.00	100.00	118.00	135.00	105.00			
Pumpkin	Rs./Kg	23.00	32.00	20.00	22.00	18.00	13.00	54.00	65.00	45.00	42.00	38.00	33.00			
Snake gourd	Rs./Kg	58.00	53.00	50.00	33.00	33.00	33.00	85.00	80.00	80.00	53.00	53.00	53.00			

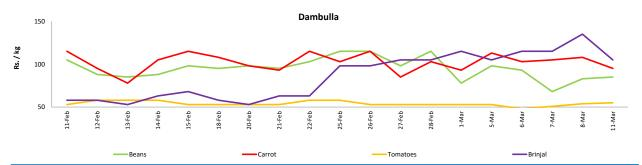
Price increased by more than 5% compared to previous week average price.

Price decreased by more than 5% compared to previous week average price.

# **Retail: Daily Prices**





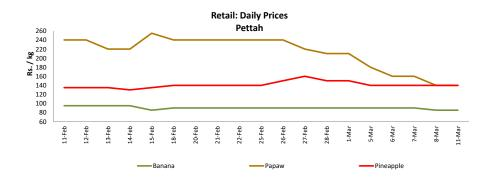


# **Fruits**

ltem			Wholesale			Retail							
	Unit		Pettah										
	Oilit	Previous	2019.03.08	Today	Previous	2019.03.08	Today						
		Week	2015100100	,	Week	2023.00.00	,						
Banana (Sour)	Rs./Kg	56.00	55.00	55.00	89.00	85.00	85.00						
Papaw	Rs./Kg	134.00	120.00	110.00	160.00	140.00	140.00						
Pineapple	Rs./Kg	119.00	120.00	120.00	140.00	140.00	140.00						
Apple (Imp)	Rs./Each				43.00	43.00	43.00						
Orange (Imp)	Rs./Each				43.00	43.00	43.00						

Price increased by more than 5% compared to previous week average price.

Price decreased by more than 5% compared to previous week average price.



# Wholesale and Retail Prices of Selected Food Commodities -

2019-03-11

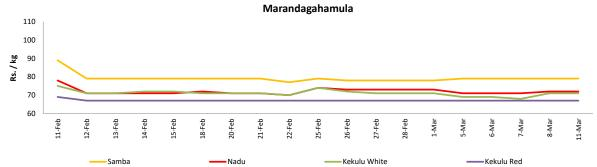
### Rice

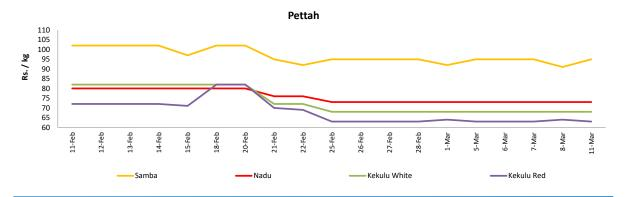
ltem				Who	lesale				Retail		
		Maradagahamula				Pettah		Pettah			
	Unit	Previous Week	2019.03.08	Today	Previous Week	2019.03.08	Today	Previous Week	2019.03.08	Today	
Samba	Rs./Kg	79.00	79.00	79.00	94.00	91.00	95.00	104.00	100.00	105.00	
Nadu	Rs./Kg	71.00	72.00	72.00	73.00	73.00	73.00	80.00	80.00	80.00	
Kekulu White	Rs./Kg	69.00	71.00	71.00	68.00	68.00	68.00	75.00	75.00	75.00	
Kekulu Red	Rs./Kg	67.00	67.00	67.00	63.00	64.00	63.00	75.00	75.00	75.00	

Price increased by more than 5% compared to previous week average price.

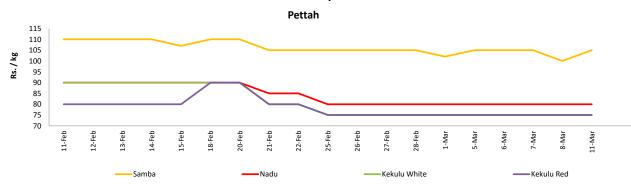
Price decreased by more than 5% compared to previous week average price.

# **Wholesale: Daily Prices**





# **Retail: Daily Prices**



# Wholesale and Retail Prices of Selected Food Commodities - 2019-03-11

F	ic	h
	13	ш

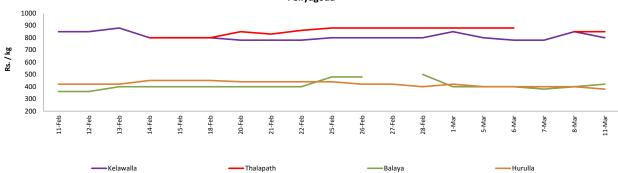
		Wholesale							Retail							
			Peliyagoda			Negombo			Peliyagoda		Negombo					
Item	Unit	Previous Week	2019.03.08	Today												
Kelawalla	Rs./Kg	453.00	500.00	450.00	645.00	630.00	620.00	803.00	850.00	800.00	895.00	880.00	900.00			
Thalapath	Rs./Kg	693.00	680.00	680.00	665.00	680.00	680.00	870.00	850.00	850.00	900.00	900.00	900.00			
Balaya	Rs./Kg	295.00	300.00	320.00	310.00	330.00	330.00	395.00	400.00	420.00	470.00	450.00	450.00			
Paraw	Rs./Kg	488.00	450.00	500.00	573.00	530.00	530.00	788.00	750.00	800.00	888.00	850.00	850.00			
Salaya	Rs./Kg	138.00	130.00	130.00	140.00	140.00	120.00	168.00	160.00	160.00	198.00	200.00	180.00			
Hurulla	Rs./Kg	300.00	300.00	280.00	240.00	220.00	250.00	400.00	400.00	380.00	323.00	300.00	330.00			

Price increased by more than 5% compared to previous week average price.

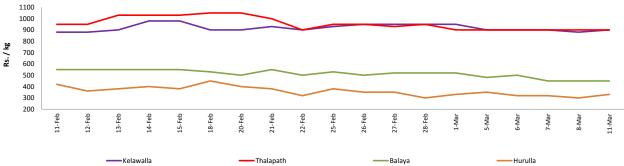
Price decreased by more than 5% compared to previous week average price.

# **Retail: Daily Prices**

# Peliyagoda





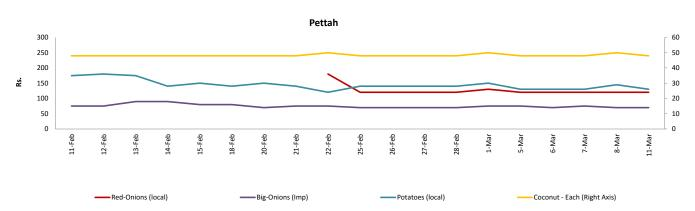


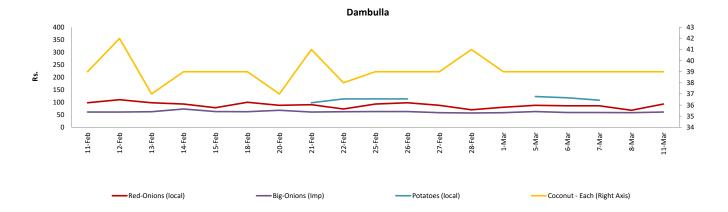
_		

				Retail									
Item	Unit	Pettah			Dambulla				Pettah		Dambulla		
item	Oint	Previous Week	2019.03.08	Today									
Red-Onions (local)	Rs./Kg	90.00	90.00	90.00	72.00	58.00	83.00	120.00	120.00	120.00	82.00	68.00	93.00
Red-Onions (Imp)	Rs./Kg	120.00	120.00	120.00	n.a.	n.a.	n.a.	160.00	160.00	160.00	n.a.	n.a.	n.a.
Big-Onions (local)	Rs./Kg	n.a.	n.a.	n.a.									
Big-Onions (Imp)	Rs./Kg	53.00	51.00	52.00	50.00	48.00	51.00	73.00	70.00	70.00	60.00	58.00	61.00
Potatoes (local)	Rs./Kg	101.00	103.00	100.00	107.00	n.a.	108.00	134.00	145.00	130.00	117.00	n.a.	118.00
Potatoes (Imp)	Rs./Kg	84.00	85.00	82.00				95.00	95.00	95.00			
Dried Chillies (Imp)	Rs./Kg	278.00	270.00	280.00	264.00	258.00	268.00	329.00	325.00	330.00	274.00	268.00	278.00
Coconut	Rs./Nut	42.00	40.00	42.00	34.00	34.00	34.00	49.00	50.00	48.00	39.00	39.00	39.00
Coconut oil	Rs./Ltr	340.00	340.00	340.00				360.00	360.00	360.00			
Dhal	Rs./Kg	116.00	111.00	117.00				129.00	125.00	130.00			
Sugar	Rs./Kg	94.00	94.00	94.00				100.00	100.00	100.00			
Eggs	Rs./Each	16.50	16.50	16.50				17.44	17.25	17.50			
Katta	Rs./Kg	880.00	880.00	880.00				950.00	950.00	950.00			
Sprats	Rs./Kg	500.00	500.00	500.00				550.00	550.00	550.00			

Price increased by more than 5% compared to previous week average price. Price decreased by more than 5% compared to previous week average price.

# **Retail: Daily Prices**





<sup>\*</sup> Prices of food commodities may vary due to quality and markets among other factors.