Daily Price Report

A Summary of Price¹ Developments - 21 February 2019



¹ Price developments are analysed compared to average prices of the previous week.



Statistics Department Central Bank of Sri Lanka

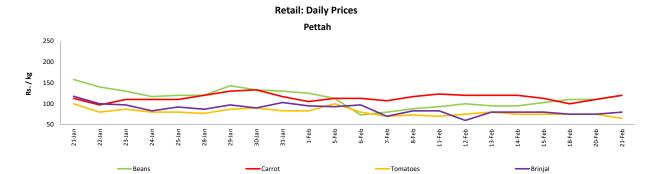
Wholesale and Retail Prices of Selected Food Commodities - 2019-02-21

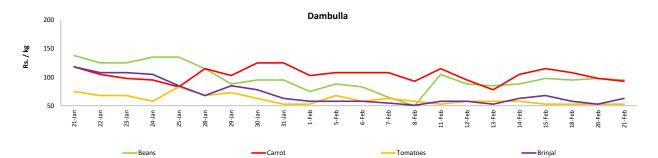
Vegetables																	
		Wholesale									Retail						
Item			Pettah			Dambulla			Pettah								
	Unit	Previous Week	Yesterday	Today	Previous Week	Yesterday	Today	Previous Week	Yesterday	Today	Previous Week	98.00 98.00 43.00 53.00 53.00	Today				
Beans	Rs./Kg	56.00	75.00	75.00	73.00	78.00	75.00	97.00	110.00	120.00	93.00	98.00	95.00				
Carrot	Rs./Kg	79.00	80.00	80.00	82.00	78.00	73.00	119.00	110.00	120.00	102.00	98.00	93.00				
Cabbage	Rs./Kg	41.00	35.00	35.00	19.00	23.00	23.00	71.00	60.00	60.00	39.00	43.00	43.00				
Tomatoes	Rs./Kg	39.00	40.00	40.00	36.00	33.00	33.00	75.00	75.00	65.00	56.00	53.00	53.00				
Brinjal	Rs./Kg	40.00	40.00	40.00	40.00	33.00	43.00	77.00	75.00	80.00	60.00	53.00	63.00				
Pumpkin	Rs./Kg	21.00	20.00	20.00	23.00	28.00	20.00	46.00	50.00	50.00	43.00	48.00	43.00				
Snake gourd	Rs./Kg	43.00	50.00	45.00	37.00	38.00	38.00	74.00	85.00	80.00	57.00	58.00	58.00				

Price increased by more than 5% compared to previous week average price.

Price decreased by more than 5% compared to previous week average price.

Γ

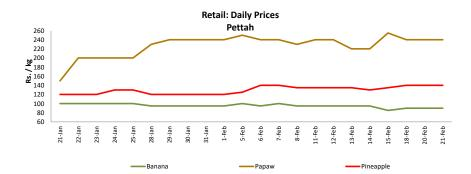




Fruits									
ltem			Wholesale	Retail					
	Unit			Pettah					
	Unit	Previous Week	Yesterday	Today	Previous Week	Yesterday	Today		
Banana (Sour)	Rs./Kg	54.00	60.00	60.00	93.00	90.00	90.00		
Papaw	Rs./Kg	196.00	200.00	200.00	235.00	240.00	240.00		
Pineapple	Rs./Kg	100.00	100.00	100.00	134.00	140.00	140.00		
Apple (Imp)	Rs./Each				36.00	40.00	40.00		
Orange (Imp)	Rs./Each				37.00	40.00	40.00		

Price increased by more than 5% compared to previous week average price.

Price decreased by more than 5% compared to previous week average price.



Wholesale and Retail Prices of Selected Food Commodities -

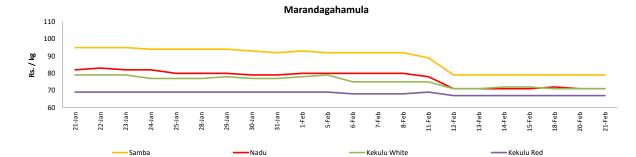
Rice	ice												
ltem				Retail									
			Maradaga	ahamula			Pettah			Pettah			
	Unit	Previous Week	Yesterday	Today		Previous Week	Yesterday	Today	Previous Week	Yesterday	Today		
Samba	Rs./Kg	81.00	79.00	79.00	-2.47	101.00	102.00	95.00	109.00	110.00	105.00		
Nadu	Rs./Kg	72.00	71.00	71.00	-1.39	80.00	80.00	76.00	90.00	90.00	85.00		
Kekulu White	Rs./Kg	72.00	71.00	71.00	-1.39	82.00	82.00	72.00	90.00	90.00	80.00		
Kekulu Red	Rs./Kg	67.00	67.00	67.00	0.00	72.00	82.00	70.00	80.00	90.00	80.00		

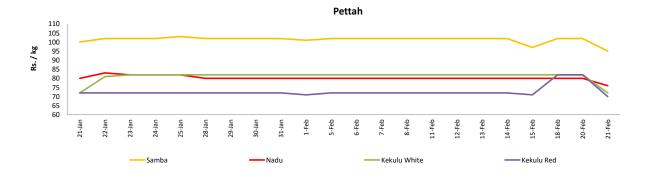
2019-02-21

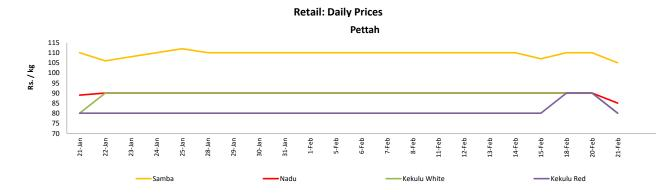
Price increased by more than 5% compared to previous week average price.

Price decreased by more than 5% compared to previous week average price.

Wholesale: Daily Prices





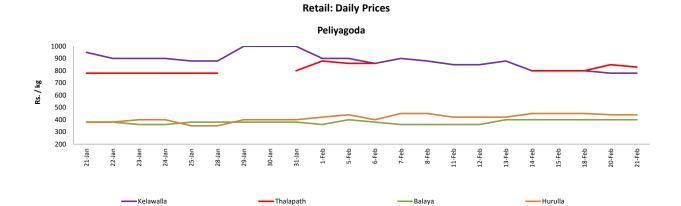


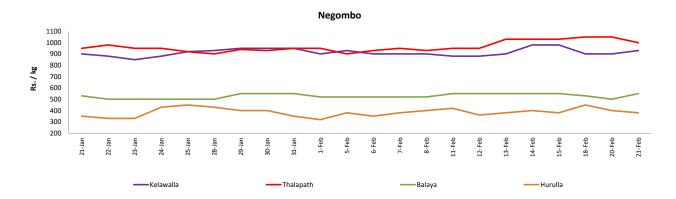
Wholesale and Retail Prices of Selected Food Commodities - 2019-02-21

Fish	sh														
ltem				Who	esale	Retail									
			Peliyagoda			Negombo			Peliyagoda			Negombo			
	Unit	Previous Week	Yesterday	Today	Previous Week	Yesterday	Today	Previous Week	Yesterday	Today	Previous Week	Yesterday	Today		
Kelawalla	Rs./Kg	534.00	480.00	480.00	632.00	630.00	650.00	836.00	780.00	780.00	924.00	900.00	930.00		
Thalapath	Rs./Kg	630.00	670.00	650.00	746.00	780.00	740.00	800.00	850.00	830.00	998.00	1050.00	1000.00		
Balaya	Rs./Kg	284.00	300.00	300.00	328.00	300.00	330.00	384.00	400.00	400.00	550.00	500.00	550.00		
Paraw	Rs./Kg	560.00	500.00	500.00	573.00	530.00	520.00	860.00	800.00	800.00	827.00	830.00	830.00		
Salaya	Rs./Kg	144.00	120.00	120.00	160.00	120.00	150.00	176.00	150.00	150.00	234.00	200.00	220.00		
Hurulla	Rs./Kg	332.00	340.00	340.00	300.00	250.00	280.00	432.00	440.00	440.00	388.00	400.00	380.00		

Price increased by more than 5% compared to previous week average price.

 Price decreased by more than 5% compared to previous week average price.



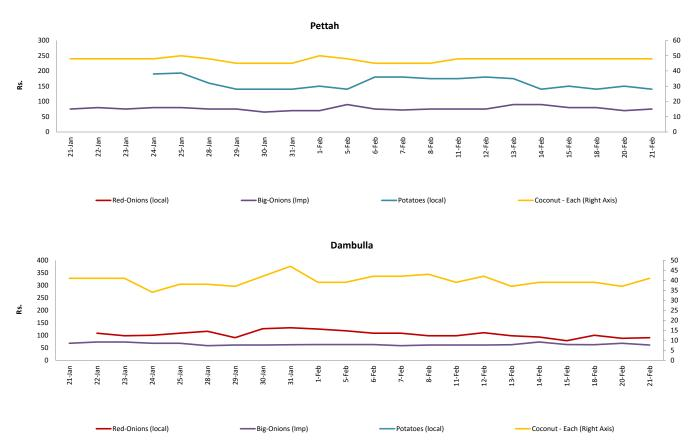


Wholesale and Retail Prices of Selected Food Commodities - 2019-02-21

Other															
ltem		Wholesale							Retail						
	Unit		Pettah			Dambulla			Pettah			Dambulla			
	Onit	Previous Week	Yesterday	Today											
Red-Onions (local)	Rs./Kg	110.00	n.a.	n.a.	85.00	75.00	80.00	200.00	n.a.	n.a.	95.00	88.00	90.00		
Red-Onions (Imp)	Rs./Kg	130.00	120.00	120.00	101.00	n.a.	n.a.	160.00	145.00	155.00	111.00	n.a.	n.a.		
Big-Onions (local)	Rs./Kg	n.a.	n.a.	n.a.											
Big-Onions (Imp)	Rs./Kg	58.00	59.00	53.00	54.00	58.00	51.00	82.00	70.00	75.00	64.00	68.00	61.00		
Potatoes (local)	Rs./Kg	129.00	120.00	110.00	108.00	n.a.	88.00	164.00	150.00	140.00	118.00	n.a.	98.00		
Potatoes (Imp)	Rs./Kg	72.00	75.00	70.00				87.00	90.00	90.00					
Dried Chillies (Imp)	Rs./Kg	280.00	280.00	280.00	277.00	283.00	268.00	329.00	330.00	330.00	287.00	293.00	278.00		
Coconut	Rs./Nut	40.00	40.00	40.00	34.00	31.00	36.00	48.00	48.00	48.00	39.00	37.00	41.00		
Coconut oil	Rs./Ltr	340.00	340.00	340.00				360.00	360.00	360.00					
Dhal	Rs./Kg	118.00	115.00	117.00				128.00	125.00	130.00					
Sugar	Rs./Kg	96.00	96.00	94.00				100.00	100.00	100.00					
Eggs	Rs./Each	18.50	17.50	17.50				19.50	18.50	18.50					
Katta	Rs./Kg	880.00	880.00	880.00				950.00	950.00	950.00					
Sprats	Rs./Kg	500.00	500.00	500.00				550.00	550.00	550.00					

Price increased by more than 5% compared to previous week average price.

Price decreased by more than 5% compared to previous week average price.



Retail: Daily Prices

* Prices of food commodities may vary due to quality and markets among other factors.