

munications Department, 30, Janadhipathi Mawatha, Colombo 01, Sri Lanka 🕿 +94 11 2477424 / +94 11 2477423 🖶 +94 11 2346257

@ communications@cbsl.lk / dcommunications@cbsl.lk 📀 www.cbsl.gov.lk



Issued By Statistics Department Date 15.12.2020

SL Purchasing Managers' Index (PMI) – November 2020

PMI for Manufacturing sector expanded in November 2020, while PMI for Services sector edged up compared to the previous month yet remained below the threshold level.

Manufacturing PMI bounced to 57.6 in November 2020 with an increase of 17.3 index points compared to October 2020. The significant increase in New Orders, particularly in the manufacture of textile & wearing apparel and food & beverages sectors, has mainly contributed to this considerable improvement. Increase in Production sub-index, mainly on account of the manufacture of textile & wearing apparel and non-metallic mineral products sectors, together with lengthening of the Suppliers' Delivery Time across all sectors have also contributed to the overall increase in the Manufacturing PMI.

Some respondents in the manufacture of food & beverages and textiles & wearing apparel sectors highlighted that, although there was a reasonable/satisfactory demand, they were unable to carry out production at the desired capacity due to lower employee availability due to health related concerns.

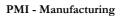
+ of PMI	Rising from Falling							
of PMI								
	Sub-Indices of PMI							
+	Rising from Falling							
+	Rising from Falling							
+	Contracting, Slower Rate							
+	Contracting, Slower Rate							
+	Lengthening, Higher Rate							
	+ + + + +							

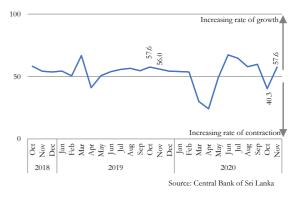
Source: Central Bank of Sri Lanka

Despite the higher increase observed in New Orders and Production, the Stock of Purchases remained contracted with a slight edging up, as there were some accumulated stocks available. The Suppliers' Delivery Time sub-index lengthened at a higher pace, mainly due to ongoing delays at the Port of Colombo where many respondents mentioned that their shipments were either rerouted or refused to accept by the shipping lines.

The sub-index of Expectations for manufacturing activities for the next three months increased significantly with expectation for the normalisation of economic activities within the country as well as in major export markets.







The World Outlook: Manufacturing PMI

The global manufacturing PMI recorded a value of 53.7 in November 2020 with an increase of 0.7 index points from October 2020.

Manufacturing PMIs of Eurozone, UK, USA and China continued to expand at a higher rate while that of India expanded at a slower rate in November 2020. Manufacturing PMI of Russia contracted further during the month with the continuation of adverse impact of COVID-19.

Source: Markit¹ as at 15th December 2020

¹ Markit is a leading global diversified provider of financial information services. It is identified as the global PMI compiler and compiles PMIs for over 30 countries and for key regions including the Eurozone.

Remaining in the contraction territory, services sector PMI edged up to 48.8 in November 2020, reflecting a slower decline in services sector economic activities in November 2020 compared to the previous month. This deterioration in services sector activities was underpinned by the declines observed in business activities and employment sub-indices of services PMI.

New businesses sub-index increased in November 2020, particularly with the improvements observed in transportation and education sub-sectors.

Business activities sub index also increased during the month indicating a moderation in contraction of service activities. Business activities in financial services and insurance sub-sectors showed an increase in November 2020. However, business activities in wholesale and retail trade, transportation, and accommodation, food and beverage sub-sectors declined with the quarantine curfew imposed in the Western province in early November 2020 and localized isolations effected to contain the spread of the second wave of COVID-19 pandemic. Nevertheless, respondents in freight forwarding cited that an improvement was observed in their business activities due to the increase in apparel and personal protective equipment exports.

Backlogs of work continued to increase in November 2020 with the disruptions to their business activities due to the absence of employees who are resided in lockdown areas.

Employment continued to decline in November 2020 owing to nonextension of work agreements of the contract employees amidst halt in new recruitments.

Variable	Oct	Nov	+/-	Summary			
PMI	41.8	48.8	+	Falling, Slower Rate			
Sub-Indices of PMI							
New Businesses	40.1	50.5	+	Rising from Falling			
Business Activity	35.7	43.0	+	Falling, Slower Rate			
Backlogs of Work	58.7	58.5	-	Rising, Slower Rate			
Employment	39.3	39.0	-	Falling, Higher Rate			
Expectations for Activity	35.2	53.0	+	Rising from Falling			

Source: Central Bank of Sri Lanka

However, expectations on future business activities increased considerably in November 2020 as service providers were more optimistic on the recovery of economic activities that were affected by the second wave of COVID-19 pandemic.

Technical Note

The Index

PMI is calculated as a 'Diffusion Index', where it takes values between 0 and 100.

PMI=50 - sector remained neutral on month-on-month basis; PMI>50 - sector is generally expanding on month-on-month basis PMI<50 - sector is generally declining on month-on-month basis

Sample

The sampling frame was based on a list of large companies located in the Western province obtained from the EPF Department. Samples for Manufacturing and Services activities were selected based on the GDP sectoral share, with a target of 100 responses for each.

Definitions of Variables	
Employment	

- : Number of staff working for the organization
- : Raw materials purchased and kept in a warehouse to be used for production

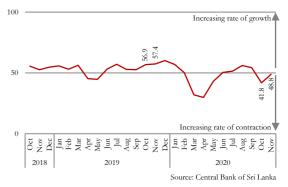
Stock of purchases Supplier Delivery Time : Time lag between order placement and delivery by the supplier Backlogs of Work

: Uncompleted orders due to increased flow of business activity

Other variables are self-explanatory.

Services	Increase of
PMI	7.0 index points
Index Value	compared to
48.8	October 2020





The World Outlook: Services PMI

Global services PMI declined to 52.2 in November 2020 from 52.9 in October 2020, signalling an expansion in global service activities for the fifth consecutive month.

Services PMIs of USA, China and India indicated that their services sectors expanded in November 2020 compared to the previous month, while that of Japan and UK indicated a deterioration.

Source: Markit¹ as at 15th December 2020